

# **IMU (Inertial Measurement Unit)** M-G570PR20

• Small size & Light Weight : 65 x 60 x 30 mm<sup>3</sup>, 150 g

· Low-Noise, High-Stability

- Gyro Bias Instability : 0.5 °/h - Angular Random Walk : 0.04 °/√h • Six-degrees-of-freedom Sensor

- Triple Axis Gyroscope : ±450 °/s - Triple Axis Accelerometer : ±15 G

• Calibrated Stability (Bias, Scale Factor, Axial Alignment)

• Interface : RS-422 Operating Temperature : -30 °C to +70 °C : 9 V to 24 V • Power Supply Voltage Waterproof and Dustproof : IP67

## **Recommended Application**

Antenna Platform Stabilization / Camera Gimbals / Navigation Systems / Vibration Control and Stabilization / Pointing and Tracking Systems

# Compliant

**Product Name and Number** M-G570PR20: X2G000211000200



# RECOMMENDED OPERATING CONDITION

Parameter	Condition	Min.	Тур.	Max.	Unit
Power Supply Voltage	V <sub>IN</sub> to GND *2	9 *1	12	24	V
Port Input Voltage	RD+ / RD- to GND	_	5	_	V
Operating Temperature		-30	_	+70	°C

<sup>\*1.</sup> When power supply voltage is 9 V or less, the host may not be able to communicate with this node normally even if the LED turns on.

## SPECIFICATIONS

V<sub>IN</sub> = 12 V, Ta = 25 °C, angular rate = 0 °/s, ±1 G, unless otherwise specified

Parameter	Test Conditions / Comments	Min.	Тур.	Max.	Unit
GYRO SENSOR					
Sensitivity					
Dynamic Range		_	±450	_	°/s
Scale Factor	16 bits	-0.2%	66	+0.2%	LSB/(°/s)
	32 bits	-0.2%	66 x (2 <sup>16</sup> )	+0.2%	
Nonlinearity (Best fit straight line)	1 σ	_	0.05	_	% of FS
Misalignment	1 σ, Axis-to-axis, Δ = 90° ideal	_	0.15	_	0
Bias					
Initial Error	1 σ, −30 °C ≤ Ta ≤ +70 °C	_	360	_	°/h
Repeatability	1 σ, Turn-on to turn-on *3	_	36	_	°/h
Bias Instability	Average	_	0.5	_	°/h
Angular Random Walk	Average	_	0.04	_	°/√h
Linear Acceleration Effect	Average	_	18	_	(°/h)/G
Noise Density	f = 10 Hz to 20 Hz	_	2.9	_	(°/h)/√Hz, rms
Frequency Property					
3 dB Bandwidth		_	189	_	Hz
ACCELEROMETERS					
Sensitivity					
Dynamic Range		_	±15	_	G
Scale Factor	16 bits	-0.1%	2	+0.1%	LSB/mG
	32 bits	-0.1%	2 x (2 <sup>16</sup> )	+0.1%	
Nonlinearity (Best fit straight line)	1 σ, < 5 G	_	0.1	_	% of FS
Misalignment	1 σ, Axis-to-axis, Δ = 90 ° ideal	_	0.15	_	0
Bias					
Initial Error	1 σ, −30 °C ≤ Ta ≤ +70 °C	_	2	_	mG
Repeatability	1 σ, Turn-on to turn-on *3	_	2	_	mG
Bias Instability	Average	_	14	_	μG
Velocity Random Walk	Average	_	0.012	_	(m/s)/√h
Noise Density	f = 10 Hz to 20 Hz	_	29	_	µG/√Hz, rms
Frequency Property					
3 dB Bandwidth		_	333	_	Hz
TEMPERATURE SENSOR					
Scale Factor *1*2	Output = 0 @ +25 °C	_	0.00390625	_	°C/LSB

<sup>1.</sup> This is a reference value used for internal temperature compensation. There is no guarantee that the value gives an absolute value of the internal temperature.

Note: • The values in the specifications are based on the data calibrated at the factory. The values may change according to the way the product is used.

<sup>\*2.</sup> The power supply voltage must reach the recommended operating condition within 2 seconds after power is applied to this node.

<sup>\*2.</sup> This is the temperature scale factor for the upper 16 bits (TEMP\_HIGH).

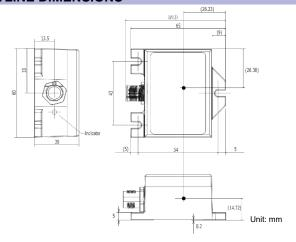
<sup>\*3.</sup> Turn-on to turn-on / Day by day, estimated variation during 5 consecutive days.

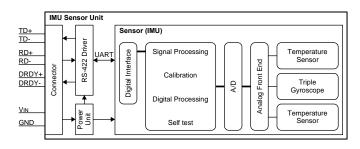
The Typ. values in the specifications are average values or 1σ values.

<sup>•</sup> Unless otherwise noted, the Max./Min. values in the specifications are design values or Max./Min. values at the factory tests.

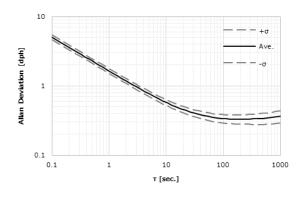
#### **OUTLINE DIMENSIONS**

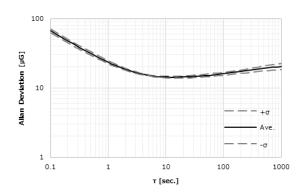
#### **BLOCK DIAGRAM**





## TYPICAL PERFORMANCE CHARACTERISTICS





Gyro Allan Variance Characteristic

Accelerometer Allan Variance Characteristic

The product characteristics shown above are just examples and are not guaranteed as specifications.

# NOTICE: PLEASE READ CAREFULLY BELOW BEFORE THE USE OF THIS DOCUMENT

The content of this document is subject to change without notice.

- 1. This document may not be copied, reproduced, or used for any other purposes, in whole or in part, without the consent of Seiko Epson Corporation("Epson").
- 2. Before purchasing or using Epson products, please contact with our sales representative for the latest information and be always sure to check the latest information published on Epson's official web sites and sources.
- 3. Information provided in this document such as application circuits, programs, usage, etc., are for reference purpose only. Please use the application circuits, programs, usage, etc. in the design of your equipment or systems at your own responsibility. Epson makes no guarantees against any infringements or damages to any third parties' intellectual property rights or any other rights resulting from the information. This document does not grant you any licenses, intellectual property rights or any other rights with respect to Epson products owned by Epson or any third parties.
- 4. Epson is committed to constantly improving quality and reliability, but semiconductor products in general are subject to malfunction and failure. In using Epson products, you shall be responsible for safe design in your products; your hardware, software and systems are designed enough to prevent any harm or damages to life, health or property even if any malfunction or failure might be caused by Epson products. In designing of your products with using Epson products, please be sure to check and comply with the latest information regarding Epson products (this document, specifications, data sheets, manuals, Epson's web site, etc.). When using the information included in the above materials such as product data, chart, technical contents, programs, algorithms and application circuit examples, you shall evaluate your products both in stand-alone basis and within your overall systems. You shall be solely responsible for deciding whether or not to adopt and use Epson products.
- 5. Epson has prepared this document and programs provided in this document carefully to be accurate and dependable, but Epson does not guarantee that the information and the programs are always accurate and complete. Epson assumes no responsibility for any damages which you incurred by due to misinformation in this document and the programs.
- 6. No dismantling, analysis, reverse engineering, modification, alteration, adaptation, reproduction, etc., of Epson products is allowed.
- 7. Epson products have been designed, developed and manufactured to be used in general electronic applications (office equipment, communications equipment, measuring instruments, home electronics, etc.) and applications individually listed in this document ("General Purpose"). Epson products are NOT intended for any use beyond the General Purpose that requires particular/higher quality or reliability in order to refrain from causing any malfunction or failure leading to harm to life, health or serious property damage or severe impact on society, including, but not limited to listed below. Therefore, you are advised to use Epson products only for the General Purpose. Should you desire to buy and use Epson products for the particular purpose other than the General Purpose, Epson makes no warranty and disclaims with respect to Epson products, whether express or implied, including without limitation any implied warranty of merchantability or fitness for any particular purpose.

[Particular purpose]

Space equipment (artificial satellites, rockets, etc.)

Transportation vehicles and their control equipment (automobiles, aircraft, trains, ships, etc.)

Medical equipment (other than applications individually listed in this document) / Relay equipment to be placed on sea floor

Power station control equipment / Disaster or crime prevention equipment / Traffic control equipment / Financial equipment

Other applications requiring similar levels of reliability as the above

- 8. Epson products listed in this document and our associated technologies shall not be used in any equipment or systems that laws and regulations in Japan or any other countries prohibit to manufacture, use or sell. Furthermore, Epson products and our associated technologies shall not be used for developing military weapons of mass destruction, military purpose use, or any other military applications. If exporting Epson products or our associated technologies, you shall comply with the Foreign Exchange and Foreign Trade Control Act in Japan, Export Administration Regulations in the U.S.A (EAR) and other export-related laws and regulations in Japan and any other countries and follow the required procedures as provided by the relevant laws and regulations.
- 9. Epson assumes no responsibility for any damages (whether direct or indirect) caused by or in relation with your non-compliance with the terms and conditions in this document.
- 10. Epson assumes no responsibility for any damages (whether direct or indirect) incurred by any third party that you assign, transfer, loan, etc., Epson products.
- 11. For more details or other concerns about this document, please contact our sales representative
- 12. Company names and product names listed in this document are trademarks or registered trademarks of their respective companies.

2022.12

© Seiko Epson Corporation 2023, All rights reserved.

# SEIKO EPSON CORPORATION

MD SALES & MARKETING DEPT.

https://global.epson.com/products and drivers/sensing system/contact/

Revised Date: MAR. 2024

Rev. 1.0